PROFLEX ACC PR is a new perimeter joint made of AISI 304/1.4301-V2A stainless steel, with an interchangeable vinyl resin/rush and the result of the result of the result of the period of the result of the resul

## PROFLEX ACC PR

STAINLESS STEEL AISI 304/1.4301-V2A + VINYL RESIN / RUBBER INSERT



POLISHED STAINLESS STEEL AISI 304/1.4301- V2A + VINYL RESIN / RUBBER INSERT

har longth 2 5 lm - nack 20 P7 - 50 lm

Article	H mm	
PFXACPR 08	8	
PFXACPR 10	10	
PFXACPR 125	12,5	
PFXACPR 15	15	
PFXACPR 20	20	

#### COLOURS



#### LAYING INSTRUCTIONS

LAYING INSTRUCTIONS

1. Choose the PROFLEX ACC PR with suitable height for the thickness of the floor. 2. Apply the adhesive onto the area of application of the profile. 3. Lay and align the profile, out to the necessary length, pressing the perforated flange into the adhesive. 4. Lay the tiles, aligning them so that the top edge of the profile is flush with the tile. S. Filt the profile/file area of contact with adhesive to prevent the accumulation of visuater in any units. of water in any voids.




#### VINYL RESIN / RUBBER INTERCHANGEABLE INSERT Hmm

	, ссс								
INP	XACR 8	20	8-10-12	2,5-15-	-20				
Insert	available	in th	e colours:	G - N	(Beige	and	ivory	available	on


demand with a minimum quantity order of 500 lm).

The code of the selected finish must be added to the article co E.g.: PFXACPR 08... (chosen insert colour grey) PFXACPR 08G.

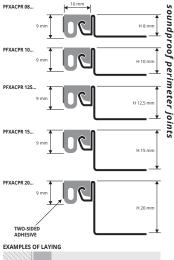
#### COLOURS



#### ON DEMAND MINIMUM QUANTITY 500 LM per colour and height



(price and delivery time to be agreed)





### SUITABLE FOR USE IN CONTACT WITH FOODSTUFES

PROFLEX 5 PR is a perimeter joint made of coextruded vinyl resin that can be used to connect the floor to the wall lining or the wall lining to doors and windows and/or to any other kind of lining. The F mm elastic part (exposed) allows the floor/lining to expand as necessary. **PROFLEX 5 PR** prevents and dampens the propagation of sound waves and the forming of sound bridges. Available in dark grey, light grey, Beige and ivory, in various heights H 4,5-6-8-10-12,5 mm. Lay the joints according with the standards in force.

# PROFLEX 5 PR

NON-TOXIC IMPACT-RESISTANT CO-EXTRUDED VINYL RESIN (PVC)



VINVI PESIN - har length 2.5 lm - nack 40 Pcs - 100 lm

	-, - iiii paen	 	
Article	H mm		
PFX5PR 045	4,5		*
PFX5PR 06	6		*
PFX5PR 08	8		
PFX5PR 10	10		
PFX5PR 125	12,5		
PFX5PR 15	15		

### COLOURS


GS - Dark grey for rigid	GL - Light grey for rigid
and flexible part	and flexible part

EXAMPLES AND INSTRUCTIONS FOR LAYING METHODS

1. Choose the PROFLEX PR with suitable height for the thickness of the floor. 2. Apply the adhesive onto the area of application of the profile. 3. Lay and align the profile, cut to the necessary length, pressing the perforated flange into the adhesive. 4. Lay the tiles, aligning them so that the top edge of the profile is flush with the tile. 5. Fill the profile/tile area of contact with adhesive to prevent the accumulation of water in any voids.

Available in the colours: GS-GL (Beige and ivory available on demand with a minimum quantity order of 500 lm). The code of the selected finish must be added to the article code. E.g.: PP/SPR 045... (chosen insert colour dark grey) PP/SPR 045GS.

# ON DEMAND MINIMUM QUANTITY 500 LM per colour and height



(price and delivery time to be agreed)

